

Pollution Incident Response Management Plan (part of Site Emergency Response Plan)

Boral Cement Kooragang

Rev.13 August 2023



1. General Information

1.1 Foreword

This document was prepared to fulfil the requirements of the NSW Protection of the Environment Legislation Amendment Act 2011 (POELA Act) in terms of preparation and implementation of a pollution incident response management plan.

This plan forms a part of the overall Boral Emergency Response Plan that was reviewed and amended to ensure that they cover all the new requirements of the POELA Act. The plan is kept, tested and implemented in accordance with the Act and the POEO(G) Regulation.

1.2 Background and legislative requirements

The POELA Act introduces several changes to improve the way pollution incidents are reported, managed and communicated to the general community. The Act includes a new requirement under Part 5.7A of the *Protection of the Environment Operations Act 1997* (POEO Act) to prepare, keep, test and implement a pollution incident response management plan.

The objectives of these plans are to:

• ensure comprehensive and timely communication about a pollution incident to staff at the premises, the Environment Protection Authority (EPA), other relevant authorities specified in the Act (such as local councils, NSW Ministry of Health, WorkCover NSW, and NSW emergency services) 1 and people outside the facility who may be affected by the impacts of the pollution incident

• minimise and control the risk of a pollution incident at the facility by requiring identification of risks and the development of planned actions to minimise and manage those risks

• ensure that the plan is properly implemented by trained staff, identifying persons responsible for implementing it, and ensuring that the plan is regularly tested for accuracy, currency and suitability.

The specific requirements for pollution incident response management plans are set out in Part 5.7A of the POEO Act and the Protection of the Environment Operations (General) Regulation 2009 (POEO(G) Regulation)¹.

Definition of a pollution incident

As per the POEO Act, pollution incident means an incident or set of circumstances during or as a consequence of which there is or is likely to be a leak, spill or other escape or deposit of a substance, as a result of which pollution has occurred, is occurring or is likely to occur. It includes an incident or set of circumstances in which a substance has been placed or disposed of on premises, but it does not include an incident or set of circumstances involving only the emission of any noise.

A pollution incident is required to be notified if there is a risk of 'material harm to the environment', which is defined in section 147 of the POEO Act as:

(a) harm to the environment is material if:

¹ See <u>www.environment.nsw.gov.au</u>



(i) it involves actual or potential harm to the health or safety of human beings or to ecosystems that is not trivial, or

(ii) it results in actual or potential loss or property damage of an amount, or amounts in aggregate, exceeding \$10,000 (or such other amount as is prescribed by the regulations), and

(b) loss includes the reasonable costs and expenses that would be incurred in taking all reasonable and practicable measures to prevent, mitigate or make good harm to the environment.

Industry is now required to report pollution incidents immediately to the EPA, NSW Health, NSW emergency services, WorkCover NSW and the local council. 'Immediately' has its ordinary dictionary meaning of promptly and without delay. These strengthened provisions will ensure that pollution incidents are reported directly to the relevant response agencies so they will have direct access to the information they need to manage and deal with the incident in a faster time.

There are new associated offences, for individuals and corporations, for not preparing a plan, not keeping the plan at the premises to which it relates, not testing the plan in accordance with the Regulations and not implementing the plan in the case of an incident.

2. Risk Assessment and Preventive Actions

2.1 Potential Site Risks

Potential environmental pollutants are summarised in a site risk register entitled "Environment Aspects and Impacts" (**CMT-ENV-002-Form1 Kooragang Environmental Aspects and Impacts Register**) (see appendix C). This document considers; Aspect, Impact, Controls and Improvements for the sites known environmental hazards in the following areas:

- Fugitive dust emissions from plant areas
- Chemical storage/handling

• Spills of liquids (e.g. diesel, oil) or powdered solid materials (e.g. cement), potentially leaving the site. Large spill of powdered solids may result in significant dust nuisance or lead to deposition of significant quantities of high pH particulate matter in the natural water bodies.

• Explosion and fire/smoke.

The site operates a single bunded Aboveground Storage tank (AST) of 27,000L capacity, its location is marked in Figure 2.

Several drums and other small containers of chemicals are stored in the Oil Store. Location marked in Fig. 2.

Laboratory chemicals register is located in the main lab. The register contains the maximum quantity of any chemical that is likely to be stored or held onsite. Location of the laboratory is marked in Figure 2.

The site has reviewed quantities of Hazardous Substances onsite against placard and manifest requirements. All Hazardous Substances are below manifest requirements and have appropriate placards.

Each Hazardous Substance/Dangerous Good has an associated safety Data Sheet which contains a description of the hazards to both human health and the environment. A current register of SDS's are available through the intranet application; Chem Alert http://vabndc09:8080/chemalert/. Safety data sheets are displayed in all areas which use or store products of this nature. Supporting signposting is also displayed where required.

Hazardous Substances and Dangerous Goods are managed onsite in line with standard operating procedure for Hazardous Substances and Dangerous Goods GRP-OHS-0047, which addresses;



- Determining the level of risk via;
- SDS
- Product labelling
- Hazardous Substances and Dangerous Goods register
- Risk Assessments
- Controlling the risk via;
- Purchasing controls
- Storage Handling and transportation
- Storage Cabinets
- Transporting and handling Hazardous substances and Dangerous Goods
- PPE
- Atmospheric Monitoring and Health Surveillance
- Dangerous Goods Manifest
- Dangerous Goods Audit
- Hazardous Substance Inspections
- Appropriate disposal
- Spill prevention and management.

2.2 Harm Reduction

Spill Prevention (liquids and solids):

The risk of harm to any persons who are on the premises or who are present where the scheduled activity is being carried out is reduced by measures outlined in Boral Cement Corporate SOP "**CEM-ENV-014 Spill Prevention and Control**". These measures include:

• Placement of spill-risk facilities away from sensitive environments (sufficient to allow for effective intervention prior to pollution occurring in the event of a spill)

• Use of secondary spill containment facilities such as bunding around all storage tanks and other areas where hazardous substances are stored;

• Ensuring that areas where risky activities such as storage tank/silo loading are undertaken are bunded and sealed;

- Avoiding risky activities at times when weather events may magnify the harm caused by a spill;
- Ensuring drainage structures can be sealed to halt passage of spilt fluids or powdered solids;
- Training of employees and contractors in good environmental practice.

The bunded areas must be capable of preventing the migration of any spillage or leakage to the surrounding environment. The requirement for bunding is relative to the level of risk and type of area. Bunding specifications are summarised in Australian Standard AS 1940:2004.

Maintenance:

All silos, tanks and pipe-work are inspected regularly and at least annually for signs of damage. Any defect in the walls or lining is repaired immediately using appropriate techniques. Damage to the tank or transfer hoses is dealt with immediately to prevent failure.

Any spilt liquid or powdered solid material must be promptly cleaned up in an appropriate manner – usually as contaminated matter.



Do not allow spilt liquid or stormwater to remain in the bund – it may accumulate and lead to overflowing. Rainwater entering the sump or bunded area should be regarded as potentially contaminated and must be disposed of in an authorised manner.

2.3 Safety Equipment

The site utilises portable Oil and Petroleum Response Kit 190 litres. Three wheelie-bin type units are located at the loading bay and at the silo 8 near the AST. The bag's contents include:

- 1 x Spill response procedures.
- 3 x 240L Wheelie bin.
- 2 x Safety spectacles.
- 2 x Pairs of Solvent and oil resistant gloves.
- 2 x Disposable overalls, white XL.
- 2 x Disposable respirators ALP2
- 2 X T280 Sorbent double booms, 10 x23cm x3m, 38L.
- 2 x P-FL550DD Folded sorbent rolls, 45cm x 15m, 40L.
- 5 x Yellow Contaminated Waste bags.
- 25 x HP-156 Sorbent pads, 43 x 48cm, 1.4L.

In addition, there are stormwater drains near the loading bay from where stormwater flows directly off site. In case of a cement spill, the material could potentially be carried off site. To prevent this from occurring, heavy drain mats have been purchased and staff trained to cover the grates in case of any cement spill. These are located in containers positioned by each stormwater grate.

Fire protection system on site is addressed in the Emergency Response Plan. The types of fire extinguishers used on site are appropriate for their application.



2.4 Site Maps

The Google photo (Figure 1) shows the location of the premises to which the licence relates, with the surrounding area that is likely to be affected by a pollution incident. All immediate neighbouring premises are of industrial nature. The site is located in a close vicinity to the Hunter River approximately 300m to the south. The river mouth into the Tasman Sea is approximately 2km to the east of the site. The closest residential receptors are located approximately 2km to the southwest.

The site layout is presented in Figure 2.

Stormwater runoff water is managed through a concrete drainage system and a collection dam located on the eastern boundary to maintain zero discharge form the site. Further details are described in **CMT-ENV-002_Kooragang Environmental Management Plan**.



Figure 1 - Site location



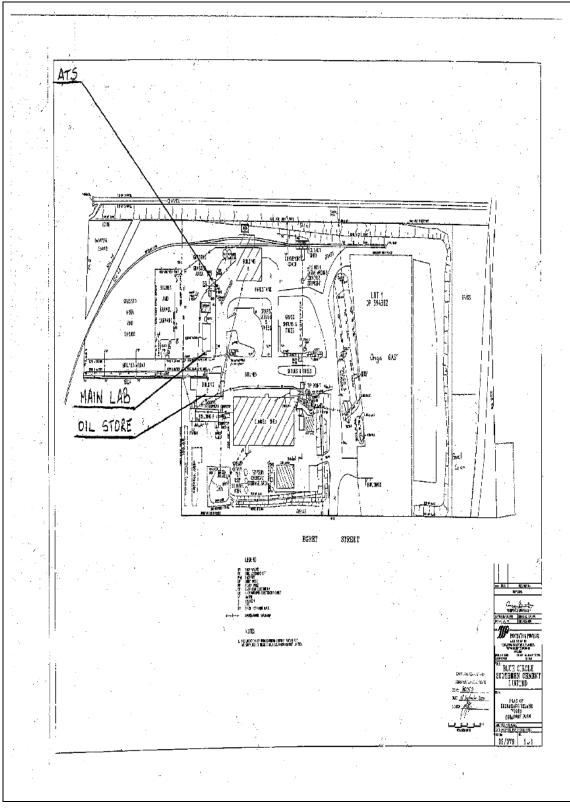


Figure 2. Site diagram



3. Early Notifications

3.1 Immediate Notification of Government Authorities

Any pollution incident that causes or threatens "material harm" to the environment or people must be notified to government authorities immediately upon becoming aware of the incident. When new information comes to hand following the initial notification, this information must also be communicated immediately. For the definition of "*material harm*" caused by a pollution incident refer to Section 1.2.

"Immediately" means "without unreasonable delay". Remember, safety first.

Only nominated Boral personnel are authorised to make notifications to the Authorities:

Operations Supervisor	
WHS Business Partner	
Environmental Business Partner NSW	
Senior Environment Business Partner NSW	

All notifications are to be in line with the Group standard **GRP-HSEQ-PRO-3-01**.

The contact list of Compulsory Authorities is presented in Appendix A. Other Authorities may need to be notified as appropriate; however the Compulsory Authorities must be notified in **ALL cases** requiring environmental notification. All immediate notifications and updates are to be recorded in SEQuence.

In borderline situations, where the exceedance of the trigger level of "material harm" of a pollution incident may not be clear, a quick assessment including consultation with Boral environmental personnel should be undertaken to help the decision whether to notify or not.

Boral's Senior Corporate Management must be informed promptly of the fact of immediate notification to the Authorities. This includes environmental personnel listed above, Geoff Beattie, Greg Johnson and Scott Carter

3.2 Notification of Neighbours

In case of pollution incidents that may potentially pose threat to the health and safety of the neighbours (e.g. toxic fumes, fire, fuel spill into the street or to the coastal verge, release of a thick dust cloud, etc.), the neighbours must also be urgently notified.

The early warning of the neighbourhood notification will be undertaken by site staff by phone. The current contact list for neighbours is attached in Appendix B. The initial notification should be brief and contain only a description of the environmental threat together with instructions what to do. For example:

- Due to a dust collector's failure in the bag shed, we are experiencing elevated dust emissions from the site. Please keep your doors and windows closed until further notice.

- An accidental trade effluent discharge occurred from the site to a local creek. Please refrain from recreational use of the area until testing confirms that the water is safe.

- Due to a diesel spillage onto a street from the site, a clean-up operation is being organised. Please be watchful for road closures in relation to this operation.

A follow up information on the resolution of emergency situation would be timely conducted on the phone.



4. Pollution Incident Emergency Response

In the event of a pollution incident the risk of harm to human health will be minimised by engaging an appropriate pollution response as outlined below

1. **Stop the source:** If it's safe to do so, stop the process causing the spill/leak or other environmental incident.

2. **Isolate the area:** The first person to notice the spill or leak should remove themselves from the immediate area and take measures such as barricading the area to reduce the risk of exposure to others. This must occur without exposure to danger.

3. **Commence early notification:** The Manager or Supervisor must be notified immediately of the environmental incident. They in turn must immediately inform one of the persons nominated for notification of Authorities (see Appendix A). If the environmental incident is significant, the nominated person implements early notification procedures to the relevant Authorities including emergency services. Alerting the potentially affected neighbours may also be required (see Appendix B), with regular updates provided as needed.

4. **Provide a 1st aid response (if required):** First aid kit including a trauma pack and instruction for use is located in the first Aid room. Emergency shower is available in the blending shed, near the door. Eye wash is located in the lunch room. Appropriate PPE is worn by all staff during periods of potential exposure as outlined in relevant SDS.

5. **Identify the release to the greatest extent possible:** Do so without being at risk. This includes identifying:

a. The type of material released, e.g.

i.Class 2 Gases - compressed, liquefied or dissolved under pressure.

ii.Class 3 Flammable Liquids

iii.Solid material spill.

- b. The label and Material Safety Data Sheet for the product should give information on safe cleanup.
- c. The size of the release and whether the release has stopped;
- d. Whether chemicals involved may be potentially incompatible; and

e. Any unusual features such as foaming, odour, smoke, etc.

6. **Determine the level of emergency:** review chemical risk assessments, seek internal advice from area specialists, review SDS's and seek professional advice from the fire brigade and/or hazardous material specialists.

7. **Determine if evacuation is required** and consider the impact that wind, rain, local geographical features such as hills and stormwater drainage systems may have in exposing persons at emergency assembly points. If in doubt commence evacuation to "cold zones" Following a Pollution / Hazardous Material Incident the Emergency Site is to be divided into Hot, Warm and Cold Zones - for management purposes. The Site Manager (or Weighbridge Operator if not present) is responsible for the management of the COLD ZONE, all personnel are to be evacuated from the hot/warm zone.

Hot Zone This is the area of likely contamination. Only personnel wearing the appropriate level of protective clothing and equipment are to enter this zone. The area of the Hot Zone is defined, controlled and co-ordinated by the Hazmat Controller (FIRE BRIGADE).

Warm Zone This is the area immediately surrounding the Hot Zone where decontamination takes place and personnel and equipment are prepared for deployment. Only personnel wearing the appropriate level of protective clothing and equipment are to enter this zone. The area of the Warm Zone is defined, controlled and co-ordinated by the Hazmat Controller (FIRE BRIGADE).



Cold Zone This is the area immediately surrounding the warm zone. It is the support area where access is limited to support agencies personnel and equipment. This zone contains the Site Control, triage and treatment facilities and other marshalling and assembly areas. The Cold Zone is free of contamination and personnel protective clothing is not required. The area of the cold zone is defined by the site controller in consultation with the Hazmat Controller and managed by the Site Manager (or Weighbridge Operator if not present).

8. **Stop further release (if not done prior):** prevent further release by isolating the source of the release. (Trained personnel only with suitable PPE)

9. Stop the release from spreading (if safe to do so):

a. **Prevent off-site release of contaminated stormwater**: Protect stormwater grates with booms, covers or drain socks.

b. Liquid spills: Deploy spill kits to prevent further contamination dispersal, using appropriate absorbent/containment materials such as loose absorbent, socks or pads (land) and booms (water). See also **CEM-ENV-014** Spill Prevention and Control.

c. **Powdered solid spills**: Lower down the silo rolling doors to minimise dust, cover stormwater grates to prevent ingress of solids.

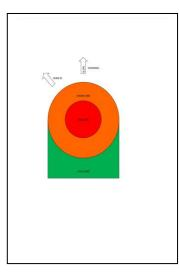
d. **Releases of pollutants into the air**: Shut down ventilation systems to keep gases, vapours and dust from spreading.

10. **Large spills:** Summon specialist spill emergency response contractors (e.g. Transpacific Industrial Solutions, 1800 SPILLS).

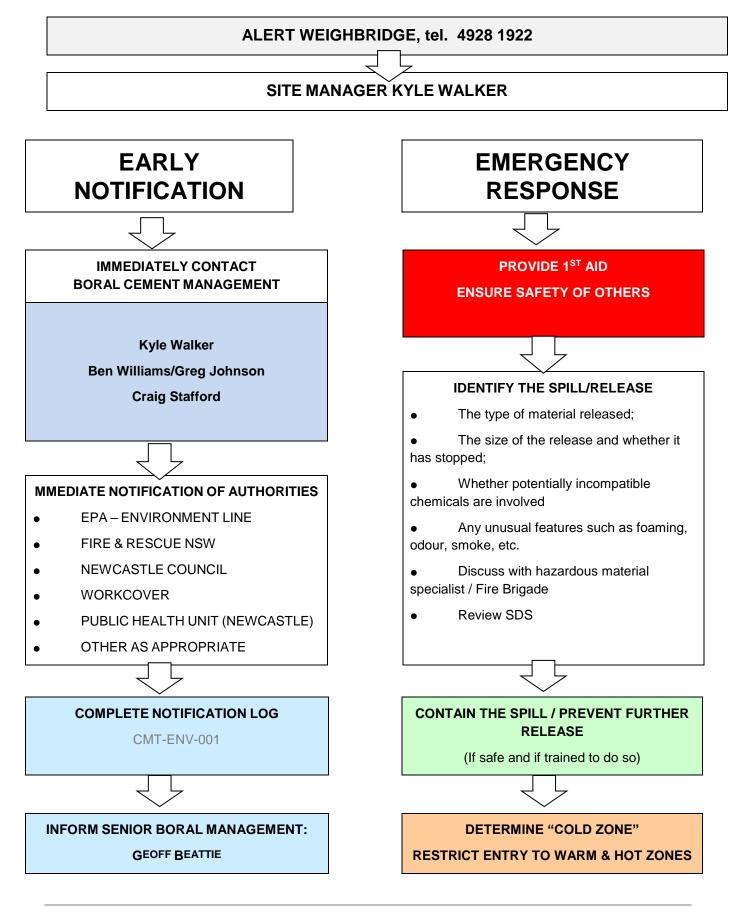
11. **Fire:** If possible, endeavour to prevent fire-fighting water from entering the stormwater drains as it typically carries contamination. If possible, divert fire from areas containing materials that may generate toxic fumes when burned (e.g. stores of chemicals, cleaning aids, motor oil, etc).

12. Dispose of contaminated spill clean materials and wastes using a licensed contractor.

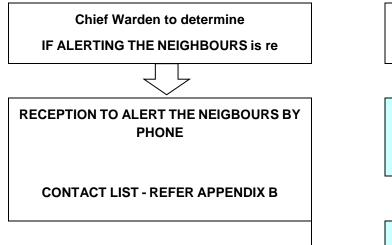
13. If required, remediate the site.

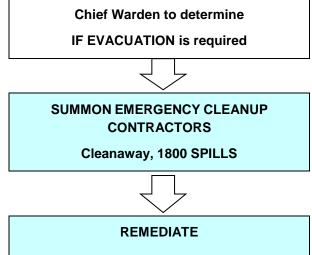












5. Training and testing

The Emergency Planning Committee will be responsible for training and testing the content of the emergency response (including Pollution Incident Management Plan) annually. Pollution incident testing will be undertaken within 1 month of any pollution incident occurring in the course of an activity to which the licence relates so as to assess, in the light of that incident, whether the information included in the plan is accurate and up to date and the plan is still capable of being implemented in a workable and effective manner.

Staff training is recorded in the Training Matrix.

Emergency Response Plan is reviewed annually through a consultation process. Testing schedule and drill log are maintained in the Emergency Response folder at the Weighbridge. Details of previous PIRMP Drills are shown below

Date	Version Tested	Incident
22/08/23	12	Desktop Study, confirmation of emergency numbers, refresh on definition of immediate reporting
27/10/22	11	Spill from Silo
24/09/21	10	Leak from rail hose
20/11/20	9	Desktop study and introduction to PIRMPs
8/03/18	7	Escape of cement dust due to overload



6. Revision History

Version	Change Date	Summary of Change	Prepared by	Approved By
Rev.0	30 August 2012	Final draft approved	Alex Wnorowski	Alex Wnorowski
Rev.1	19 December 2012	New Fire & Rescue NSW number for Pollution Incident notifications (replacing calls to 000)	Alex Wnorowski	Alex Wnorowski
Rev.2	1 September 2013	Changes reflecting company restructure.	Alex Wnorowski	Alex Wnorowski
Rev.3	1 September 2014	Annual review.	Alex Wnorowski	Alex Wnorowski
Rev. 4	1 September 2015	Annual Review – update 240l bin reference.	Edward Richardson	Edward Richardson
Rev. 5	10 November 2016	Annual Review –Environmental Manager details updated	Edward Richardson	Edward Richardson
Rev. 6	1 November 2017	Annual Review -staff details updated	Edward Richardson	Edward Richardson
Rev. 7	12 November 2018	Annual Review	Edward Richardson	Edward Richardson
Rev. 8	10 May 2019	Annual Review -staff details updated	Edward Richardson	Edward Richardson
Rev. 9	14 Sep 2020	Annual Review - staff details updated	Paul Savage	Greg Johnson
Rev. 10	11 October 2021	Annual Review – staff details updated. Reference to Group Standard for incident reporting.	Greg Johnson	Greg Johnson
Rev. 11	23 November 2021	Annual Review – staff details updated.	Paul Savage	Alan Barrie
Rev. 12	22 November 2022	Annual Review – staff details updated.	Ben Williams	Kyle Walker
Rev. 13	22 August 2023	Annual Review – staff details updated.	Ben Williams	Ben Williams



APPENDIX A: Immediate Pollution incident Notification - Authority Contacts

GOVERNMENT AUTHORITY - COMPULSORY NOTIFICATIONS	EMERGENCY NOTIFICATION PHONE NUMBER
EPA – Environment Line	131 555
Fire & Rescue NSW	1300 729 579
Newcastle City Council	02 4974 2000
Public Health Office - Newcastle	02 4924 6477 Ask for Public Health Officer on call
Safe Work NSW	131050 Company ABN asked: 62 008 528 523
GOVERNMENT AUTHORITY - RING IF RELEVANT	EMERGENCY NOTIFICATION PHONE NUMBER
Transport for NSW	131 700
Natural Resources Access Regulator	1300 633 362
Bush Fire Control Officer	1800 049933
Poisons Information Centre	131 126

APPENDIX B: Neighbours Contact List - Kooragang

NEIGHBOURS	ADDRESS	EMERGENCY NOTIFICATION PHONE NUMBER	METHOD
NCIG	Cnr Egret & Raven St Kooragang Island NSW 2304		Phone
Origin Energy	Egret St Kooragang Island NSW 2304		Phone
Port Hunter Commodities	13 Egret St Kooragang Island NSW 2304		Phone
BOC Gas	Egret St Kooragang Island NSW 2304		Phone

L Gas	Egret St	Phone
	Kooragang Island	
	NSW 2304	

Coles Service Station	Egret St	Phone
	Kooragang Island	
	NSW 2304	